# B-trees, Shadowing, and Clones

Ohad Rodeh IBM Haifa Research Labs

B-trees are used by many file-systems to represent files and directories. They provide guarantied logarithmic time key-search, insert, and remove. File systems like WAFL and ZFS use shadowing, or copy-on-write, to implement snapshots, crash-recovery, write-batching and RAID. Serious difficulties arise when trying to use b-trees and shadowing in a single system.

This paper is about a set of b-tree algorithms that respects shadowing, achieves good concurrency, and implements cloning (writeable-snapshots). Our cloning algorithm is efficient and allows the creation of a large number of clones.

We believe that using our b-trees would allow shadowing file-systems to scale their on-disk data structures better.

Categories and Subject Descriptors: D.4.2 [Operating Systems]: Storage Management [D.4.3 [Operating Systems]: File-system management]: D.4.8 [Operating Systems]: Performance

General Terms: Algorithms, Performance

Additional Key Words and Phrases: shadowing, copy-on-write, b-trees, concurrency, snapshots

# 1. INTRODUCTION

B-trees [R. Bayer and E. McCreight 1972] are used by several file systems [A. Sweeny et al. 1996; S. Best 2002; J. Menon et al. 2003; H. Reiser ] to represent files and directories. Compared to traditional indirect blocks [M. McKusick et al. 1984] b-trees offer guaranteed logarithmic time key-search, insert and remove. Furthermore, b-trees can represent sparse files well.

Shadowing is a technique used by file systems like WAFL [D. Hitz et al. 1994] and ZFS [V. Henson et al. 2003] to ensure atomic update to persistent data-structures. It is a powerful mechanism that has been used to implement snapshots, crash-recovery, write-batching, and RAID. The basic scheme is to look at the file system as a large tree made up of fixed-sized pages. Shadowing means that to update an on-disk page, the entire page is read into memory, modified, and later written to disk at an alternate location. When a page is shadowed its location on disk changes, this creates a need to update (and shadow) the immediate ancestor of the page with the new address. Shadowing propagates up to the file system root. We call this kind of shadowing *strict* to distinguish it from other forms of shadowing [J. Gray and A. Reuter 1993]. Figure 1 shows an initial file system with root A that contains seven nodes. After leaf node C is modified a complete path to the root is shadowed creating a new tree rooted at A'. Nodes A, B, and C become unreachable and will later on be deallocated.

In order to support snapshots the file system allows having more than a single root. Each root node points to a tree that represents a valid image of the file system. For example, if we were to decide to perform a snapshot prior to modifying C then A would have been preserved as the root of the snapshot. Only upon the deletion of the snapshot would it be deallocated. The upshot is that pages can be shared between many snapshots; indeed, whole subtrees can be shared between snapshots.

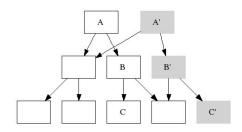


Fig. 1. Modifying a leaf requires shadowing up to the root.

The b-tree variant typically used by file-systems (XFS [A. Sweeny et al. 1996], JFS [S. Best 2002]) is b+-trees. In a b+-tree leaf nodes contain data values and internal nodes contain only indexing keys. Files are typically represented by b-trees that hold disk-extents in their leaves. Directories are represented by b-trees that contain variable sized directory entries in their leaves. In this work we focus on these types of b-tree usage.

B-trees used in file-systems have to be persistent and recoverable. The methods described in the literature [C. Mohan and F. Levine 1992; D. Lomet and B. Salzberg 1992] use a bottom-up update procedure. Modifications are applied to leaf nodes. Rarely, leaf-nodes split or merge in which case changes propagate to the next level up. This can occur recursively and changes can propagate high up into the tree. Leaves are chained together to facilitate re-balancing operations and range lookups. There are good concurrency schemes allowing multiple threads to update a tree; the best one is currently b-link trees [P. Lehman and S. Yao 1981].

The main issues when trying to apply shadowing to the classic b-tree are:

Leaf chaining:. In a regular b-tree leaves are chained together. This is used for tree rebalancing and range lookups. In a b-tree that is updated using copy-on-write leaves cannot be linked together. For example, Figure 2 shows a tree whose right most leaf node is C and where the leaves are linked from left to right. If C is updated the entire tree needs to be shadowed. Without leaf-pointers only C, B, and A require shadowing.

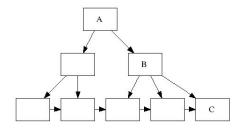


Fig. 2. A tree whose leaves are chained together. The right most leaf is C and B is its immediate ancestor. If C is modified, the entire tree has to be shadowed.

Without links between leaves much of the b-tree literature becomes inapplicable. ACM Transactions on Computational Logic, Vol. V, No. N, August 2007. Concurrency:. In a regular b-tree, in order to add a key to a leaf L, in most cases, only L needs to be locked and updated. When using shadowing, every change propagates up to the root. This requires exclusive locking of top-nodes making them contention points. Shadowing also excludes b-link trees because b-link trees rely on in-place modification of nodes as a means to delay split operations.

Modifying a single path:. Regular b-trees shuffle keys between neighboring leaf nodes for re-balancing purposes after a remove-key operation. When using copy-on-write this habit could be expensive. For example, in Figure 3 a tree with leaf node A and neighboring nodes R and L is shown. A key is removed from node A and the modified path includes 3 nodes (shadowed in the figure). If keys from node L were moved into A then an additional tree-path would need to be shadowed. It is better to shuffle keys from R.

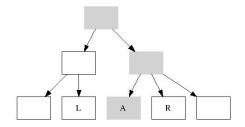


Fig. 3. Removing a key and effects of re-balancing and shadowing.

This work describes the first b-tree construction that can coexist with shadowing while providing good concurrency. This is an important result because b-trees and shadowing are basic file system techniques.

Our cloning algorithm improves upon the state of the art. We support a large number of clones and allow good concurrency when accessing multiple clones that share blocks. Cloning is a fundamental user requirement; supporting it efficiently is important in today's file systems.

It is problematic to compare this paper to previous work because there is not a lot of literature on the two relevant file-systems, ZFS and WAFL. There is only one short paper on ZFS [V. Henson et al. 2003] and the paper on WAFL [D. Hitz et al. 1994] was written more than 12 years ago. Clearly, many changes have been made since then to WAFL. The author wishes to apologize in advance for any improvements made to these systems that he was not aware of at the time this paper was written.

The gist of our approach is (1) to use top-down b-trees instead of bottom-up btrees and thus integrate well with a shadowing system (2) remove leaf-chaining (3) use lazy reference-counting for the free space map and thus support many clones.

The rest of this paper is organized as follows: Section 2 is about related work, Section 3 discusses recoverability, Section 4 describes the basic algorithms, Section 5 describes cloning, Section 6 describes the run-time system, Section 7 shows performance, Section 8 discusses future work, and Section 9 summarizes.

#### 2. RELATED WORK

There is a vast body of literature on b-trees [Comer 1979], their concurrency schemes, and update methods. We cannot hope to describe all of the related work, we limit ourselves to several important cases. The difficulty that this work grapples with is the additional constraint of strict-shadowing. To the best of the author's knowledge, this is the first work that deals with strict-shadowing in conjunction with concurrency, recoverability, and cloning.

There is an alternate style of copy-on-write used in some databases [J. Rosenberg et al. 1990; J. Gray and A. Reuter 1993]. The main idea is to give database pages virtual addresses that never change. There is a mapping table that maps virtual addresses to physical locations on disk. In order to modify a page it is copied to an alternate location on disk and the mapping table is modified to point to its new location. This shadowing method does not suffer from the limitations inherent to a strict-shadowing system. When a b-tree leaf is modified its ancestors do not need to be shadowed. Furthermore, leaf chaining is allowed because inter-node pointers use virtual addresses. A scheme with good concurrency such as b-link [P. Lehman and S. Yao 1981] trees can be used. The downside is that the additional mapping table can be quite large and efficient access to it becomes critical for performance. Furthermore, additional effort is required to implement snapshots.

Some databases and file-systems use b-trees that are updated in place. An important method for implementing persistent recoverable b-trees is ARIES [C. Mohan and F. Levine 1992]. The main idea is to use a bottom-up b-tree update procedure. Updates are made to leaves, and in case of overflow/underflow changes propagate up the tree. The vast majority of updates effect a single leaf. In terms of locking, the minimal effected sub-tree is locked for the duration of the operation. This provides good concurrency.

This work makes use of top-down b-trees; these were first described in [L. Guibas and R. Sedgewick 1978], [Y. Mond and Y. Raz 1985], and [V. Lanin and D. Shasha 1986].

It is possible to use disk-extents instead of fixed-sized blocks [A. Sweeny et al. 1996; S. Best 2002; H. Reiser ]. We have experimented with using extents. The resulting algorithms are similar in flavor to those reported here and we do not describe them for brevity.

B-trees also support range operations. For example, range lookup is useful when reading file-ranges or contiguous directory entries. Remove-range is useful for truncating a file or removing a range in the middle of it. We do not report on these operations for brevity, there is a technical report describing our algorithms [O. Rodeh 2006].

In our solution we abandon leaf chaining. This design choice can disadvantage range lookups and rebalancing opportunities. Graefe describes in [G. Graefe 2004] how leaf-chaining does not really help range lookups. This is because in order to effectively perform a sequential scan of the b-tree multiple leaf nodes have to be prefetched from disk in parallel. This can be achieved by traversing the tree from the top and issuing prefetch requests for several leaf nodes concurrently. Leaf chaining is of no help for this method of operation. Rebalancing opportunities are not much effected by the lack of leaf chaining because the b-tree fanout is normally

ACM Transactions on Computational Logic, Vol. V, No. N, August 2007.

4

very large. Therefore, the fraction of nodes that are missing a left or right sibling is very small.

Snapshots have a variety of uses: recovering accidentally deleted files, reverting back to known good state of the file-system after corruption, data mining, backup, and more. Clones, or writeable-snapshots, are an extension of the snapshot concept where the snapshot can also be overwritten with new data. A clone can be used to (1) create a point in time copy of an existing volume and (2) try out experimental software on it.

Snapshots are supported by many file-systems. Clones are a more recent user requirement and are not widely supported as yet. The details of how many snap-shots/clones can be created and how efficiently they are supported varies widely between implementations.

Continuous Data Protection (CDP) is a general name for storage systems that have the ability to keep the entire history of a volume. CDP systems support two main operations (1) going back in time to any point in history in read-only mode (2) reverting back to a previous point in time and continuing update from there.

CDP systems differ in the granularity of the history they keep. Some systems are able to provide a granularity of every IO, others, per second, still others, per hour.

Supporting a large number of clones is a method of implementing coarse granularity CDP. Clearly, it is infeasible to create a snapshot after each file-system operation. However, perhaps a snapshot every five minutes is reasonable. We were interested in trying to support a large number of clones and thereby support snapshots, clones, and coarse granularity CDP, with a single tool.

There are other approaches to retaining file-system histories. For example, the Comprehensive Versioning File System (CVFS) [C. Soules et al. 2003] attempts to efficiently retain earlier versions of files and directories. Several techniques are used to improve efficiency for the file-system meta-data. Multi version b-trees are used to store directories. Indirect blocks and i-nodes are encoded using a journal. This means that viewing an older version of a file requires replaying a log in reverse and undoing changes made to the file. The CVFS file-system is log structured. Pages have virtual addresses, allowing moving pages around by the file-system cleaner without breaking inter-page pointers.

The major differences with respect to our work are:

- -CVFS does not adhere to strict shadowing, it uses the virtual address method. In this way CVFS sidesteps the problems we were faced with.
- -CVFS retains a very good history of changes made to the file-system, however, access to the history is read-only. Clones are not supported.

The WAFL system [D. Hitz et al. 1994] has a cloning algorithm that is closest to ours. Although the basic WAFL paper discusses read-only snapshots the same ideas can be used to create clones. WAFL has three main limitations which we improve upon:

(1) WAFL uses a free-space map where a bit is used to represent the fact that a block belongs to a particular snapshot. This means that in order to support 256 snapshots 32bytes are required in the free-space map per block.

- (2) In WAFL, in order to create or delete a snapshot a pass on the entire free-space is required.
- (3) The granularity of a clone operation is an entire volume.

In our algorithm:

- (1) A single byte per block is sufficient for supporting 256 clones.
- (2) Only the children of the root of a b-tree are involved in snapshot creation. Free-space map operations are performed gradually through the lifetime of the clone.
- (3) A single b-tree can be cloned. This allows cloning a volume, but also, cloning a single file.

There is a long standing debate whether it is better to shadow or to write-inplace. The wider discussion is beyond the scope of this paper. This work is about a b-tree technique that works well with shadowing.

# 3. RECOVERABILITY

Shadowing file systems [D. Hitz et al. 1994; V. Henson et al. 2003] ensure recoverability by taking periodic checkpoints, and logging commands in-between. A checkpoint includes the entire file system tree; once a checkpoint is successfully written to disk the previous one can be deleted. If a crash occurs the file system goes back to the last complete checkpoint and replays the log.

For example, Figure 4(a) shows an initial tree. Figure 4(b) shows a set of modifications marked in gray. Figure 4(c) shows the situation after the checkpoint has been committed and unreferenced pages have been deallocated.

The process of writing a checkpoint is efficient because modifications can be batched and written sequentially to disk. If the system crashes while writing a checkpoint no harm is done, the previous checkpoint remains intact.

Command logging is attractive because it combines into a single log-entry a set of possibly complex modifications to the file system.

This combination of checkpointing and logging allows an important optimization for the shadow-page primitive. When a page belonging to a checkpoint is first shadowed a cached copy of it is created and held in memory. All modifications to the page can be performed on the cached shadow copy. Assuming there is enough memory, the dirty page can be held until the next checkpoint. Even if the page needs to be swapped out, it can be written to the shadow location and then paged to/from disk. This means that additional shadows need not be created.

Checkpoints are typically implemented using the clone primitive. They are simply clones that users cannot access. Our implementation of clones is described in Section 5.

# 4. BASE ALGORITHMS

The variant of b-trees that is used here is known as b+-trees. In a b+-tree leaf nodes contain key-data pairs, index nodes contain mappings between keys and child nodes; see Figure 5. The tree is composed of individual nodes where a node takes up 4KB of disk-space. The internal structure of a node is based on [D. Lomet 2001]. There are no links between leaves.

ACM Transactions on Computational Logic, Vol. V, No. N, August 2007.

6

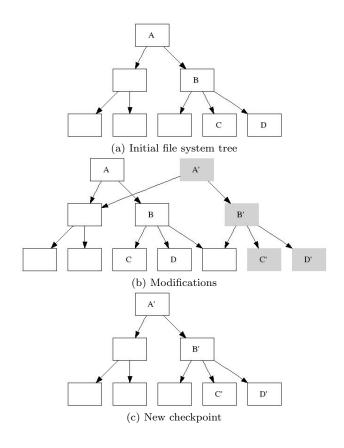


Fig. 4. Checkpoints.

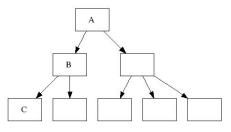


Fig. 5. Three types of nodes in a tree; A is a root node, B is an index node, and C is a leaf node. Leaves are not linked together.

Shadowing a page can cause the allocation of a page on disk. When a leaf is modified all the nodes on the path to the root need to be shadowed. If trees are unbalanced then the depth can vary depending on the leaf. One leaf might cause the modification of 10 nodes, another, only 2. Here, all tree operations maintain a perfectly balanced tree; the distance from all leaves to the root is the same.

The b-trees use a minimum key rule. If node  $N_1$  has a child node  $N_2$  then

the key in  $N_1$  pointing to  $N_2$  is smaller or equal to the minimum of  $(N_2)$ . For example, figure 6 shows an example where integers are the keys. In this diagram and throughout this document data values that should appear at the leaf-nodes are omitted for simplicity.

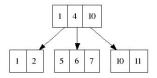


Fig. 6. A b-tree with two levels.

B-trees are normally described as having between b and 2b - 1 entries per node. Here, these constraints are relaxed and nodes may contain between b and 2b + 1 entries where  $b \ge 2$ . For performance reasons it is desirable to increase the upper bound to 3b; however, in this Section we limit ourselves to the range  $[b \dots 2b + 1]$ .

A pro-active approach to rebalancing is used. When a node with 2b + 1 entries is encountered during an insert-key operation, it is split. When a node with b entries is found during a remove-key operation it is *fixed*. Fixing means either moving keys into it or merging it with a neighbor node so it will have more than b keys. Proactive fix/split simplifies tree-modification algorithms as well as locking protocols because it prevents modifications from propagating up the tree. However, care should be taken to avoid excessive split/fix activity. If the tree constraints were b and 2b - 1 then a node with 2b - 1 entries could never be split into two legal nodes. Furthermore, even if the constraints were b and 2b a node with 2b entries would split into two nodes of size b which would immediately need to be merged back together. Therefore, the constraints are set further away enlarging the legal set of values. In all the examples in this section b = 2 and the set of legal values is [2...5].

During the descent through the tree *lock-coupling* [R. Bayer and M. Schkolnick 1977] is used. Lock coupling (*or crabbing*) is locking children before unlocking the parent. This ensures the validity of a tree-path that a task is traversing without pre-locking the entire path. Crabbing is deadlock free.

When performing modifying operations, such as insert/remove key, each node on the path to the leaf is shadowed during the descent through the tree. This combines locking, preparatory operations, and shadowing into one downward traversal.

#### 4.1 Create

In order to create a new b-tree a root page is allocated and formatted. The root page is special, it can contain zero to 2b+1 entries. All other nodes have to contain at least *b* entries. Figure 7 presents a tree that contains a root node with 2 entries.

# 4.2 Delete

In order to erase a tree it is traversed and all the nodes and data are deallocated. A recursive post-order traversal is used.

Fig. 7. A b-tree containing only a root.

An example for the post-order delete pass is shown in Figure 8. A tree with eight nodes is deleted.

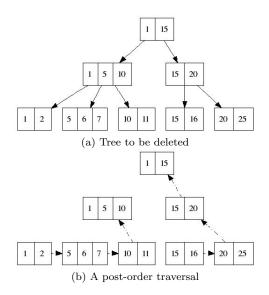


Fig. 8. Deleting a tree.

## 4.3 Insert key

Insert-key is implemented with a pro-active split policy. On the way down to a leaf each full index node is split. This ensures that inserting into a leaf will, at most, split the leaf. During the descent lock-coupling is used. Locks are taken in exclusive mode. This ensures the validity of a tree-path that a task is traversing.

Figure 9 shows an example where key 8 is added to a tree. Node [3, 6, 9, 15, 20] is split into [3, 6, 9] and [15, 20] on the way down to leaf [6, 7]. Gray nodes have been shadowed.

## 4.4 Lookup key

Lookup for a key is performed by an iterative descent through the tree using lockcoupling. Locks are taken in shared-mode.

#### 4.5 Remove key

Remove-key is implemented with a pro-active merge policy. On the way down to a leaf each node with a minimal amount of keys is fixed, making sure it will have at least b + 1 keys. This guaranties that removing a key from the leaf will, at worst,

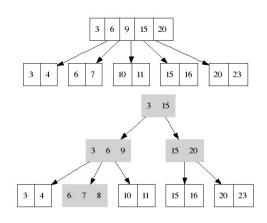


Fig. 9. Inserting key 8 into a tree. Gray nodes have been shadowed. The root node has been split and a level was added to the tree.

effect its immediate ancestor. During the descent in the tree lock-coupling is used. Locks are taken in exclusive mode.

For example, Figure 10 shows a remove-key operation that fixes index-node [3, 6] by merging it with its sibling [15, 20].

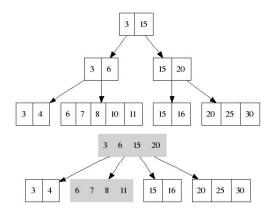


Fig. 10. Removing key 10 from a tree. Gray nodes have been shadowed. The two children of the root were merged and the root node was replaced.

#### 4.6 Resource analysis

This section analyzes the requirements of each operation in terms of memory and disk-pages.

For insert/remove key three memory pages are needed in the worst case; this happens if a node needs to be split or fixed during the downward traversal. The number of modified disk-pages can be 2 × tree-depth. Since the tree is balanced the tree depth is, in the worst case, equal to  $log_b(N)$ ; where N is the number of

keys in the tree. In practice, a tree of depth 6 is more than enough to cover huge objects and object-catalogs.

For lookup-key two memory-pages are needed. For lookup-range three memorypages are needed.

#### 4.7 Comparison to standard b-tree

A top-down b-tree with bounds [b, 2b+1] is, on average, no worse than a bottom-up b-tree with bounds [b+1, 2b]. The intuition is that a more aggressive top-down algorithm would never allow nodes with b or 2b+1 entries; such nodes would be immediately split or fixed. This means that each node would contain between b+1and 2b entries. This is, more or less, equivalent to a bottom-up b-tree with b' = b+1.

In practice, the bounds of the number of entries in a node are expanded to [b, 3b]. This improves performance because it means that there are few spurious cases of split/merge. The average capacity of a node is around 2b.

# 5. CLONES

This section builds upon Section 4 and adds the necessary modifications so that clones will work.

There are several desirable properties in a cloning algorithm. Assume  $T_p$  is a b-tree and  $T_q$  is a clone of  $T_p$ , then:

- —Space efficiency:  $T_p$  and  $T_q$  should, as much as possible, share common pages.
- —Speed: creating  $T_q$  from  $T_p$  should take little time and overhead.
- —Number of clones: it should be possible to clone  $T_p$  many times.
- —Clones as first class citizens: it should be possible to clone  $T_q$ .

A trivial algorithm for cloning a tree is copying it wholesale. However, this does not provide space-efficiency nor speed. The method proposed here does not copy the entire tree and has the desired properties.

The main idea is to use a free space map that maintains a reference count (*refcount*) per block. The ref-count records how many times a page is pointed to. A zero ref-count means that a block is free. Essentially, instead of copying a tree, the ref-counts of all its nodes are incremented by one. This means that all nodes belong to two trees instead of one; they are all shared. However, instead of making a pass on the entire tree and incrementing the counters during the clone operation, this is done in a lazy fashion.

Throughout the examples in this section trees  $T_p$  and  $T_q$  are used. Tree  $T_p$  has root P and tree  $T_q$  has root node Q. Nodes whose ref-count has changed are marked with diagonals, modified nodes are colored in light gray. In order to better visualize the algorithms reference counters are drawn inside nodes. This can be misleading, the ref-counters are physically located in the free-space maps.

## 5.1 Create

The algorithm for cloning a tree  $T_p$  is:

(1) Copy the root-node of  $T_p$  into a new root.

(2) Increment the free-space counters for each of the children of the root by one.

An example for cloning is shown in Figure 11. Tree  $T_p$  contains seven nodes and  $T_q$  is created as a clone of  $T_p$  by copying the root P to Q. Both roots point to the shared children: B and C. The reference counters for B and C are incremented to 2.

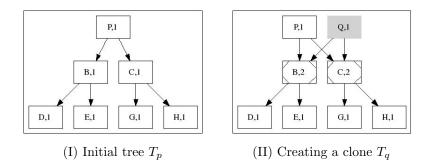


Fig. 11. Cloning a b-tree.

Notice that in Figure 11(II) nodes D, E, G and H have a ref-count of one although they belong to two trees. This is an example of lazy reference counting.

#### 5.2 Lookup

The lookup-key and lookup-range algorithms are unaffected by the modification to the free-space maps.

## 5.3 Insert-key and Remove-key

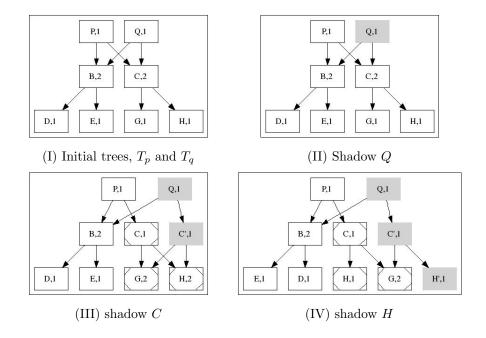
Changing the way the free-space works impacts the insert-key and remove-key algorithms. It turns out that a subtle change is sufficient to get them to work well with free-space ref-counts.

Before modifying a page, it is "marked-dirty". This lets the run-time system know that the page is about to be modified and gives it a chance to shadow the page if necessary.

The following procedure is followed when marking-dirty a clean page N:

- (1) If the reference count is 1 nothing special is needed. This is no different than without cloning.
- (2) If the ref-count is greater than 1 and page N is relocated from address  $L_1$  to address  $L_2$ , the ref-count for  $L_1$  is decremented and the ref-count for  $L_2$  is made 1. The ref-count of N's children is incremented by 1.

For example, Figure 12 shows an example of a two trees,  $T_p$  and  $T_q$ , that start out sharing all their nodes except the root. Initially, all nodes are clean. A key is inserted into tree q leaf H. This means that a downward traversal is performed and nodes Q, C and H are shadowed. In stage (II) node Q is shadowed. Its ref-count is one, so nothing special is needed. In stage (III) node C is shadowed, this splits C into two versions, one belonging to  $T_p$  the other to  $T_q$  each with a ref-count of 1. The children of C are nodes H and G, their ref-count is incremented to two. In



stage (IV) node H is shadowed, this splits H into two separate versions each with ref-count 1.

Fig. 12. Inserting into a leaf node breaks sharing across the entire path.

Performing the mark-dirty in this fashion allows delaying the ref-count operations. For example, in Figure 12(I) node C starts out with a ref-count of two. At the end of the insert operation there are two versions of C each with a ref-count of 1. Node G starts out with a ref-count of 1, because it is shared indirectly between  $T_p$  and  $T_q$ . At the end of the operation, it has a ref-count of two because it is pointed-to directly from nodes in  $T_p$  and  $T_q$ .

This modification to the mark-dirty primitive gets the insert-key and remove-key algorithms to work.

## 5.4 Delete

The delete algorithm is also affected by the free-space ref-counts. Without cloning, a post-order traversal is made on the tree and all nodes are deallocated. In order to take ref-counts into account a modification has to be made. Assume tree  $T_p$  is being deleted and that during the downward part of the post-order traversal node N is reached:

- (1) If the ref-count of N is greater than 1 then decrement the ref-count and stop downward traversal. The node is shared with other trees.
- (2) If the ref-count of N is one then it belongs only to  $T_p$ . Continue downward traversal and on the way back up deallocate N.

Figure 13 shows an example where  $T_q$  and  $T_p$  are two trees that share some of their nodes. Tree  $T_q$  is deleted. This frees nodes Q, X, and Z and reduces the ref-count on nodes C and Y to 1.

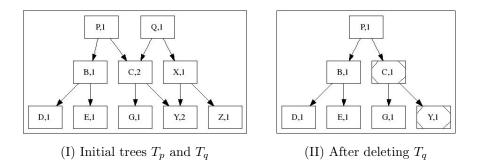


Fig. 13. Deleting a b-tree rooted at Q.

#### 5.5 Resource and performance analysis

The modifications made to the basic algorithms do not add b-tree node accesses. This means that the worst-case estimate on the number of memory-pages and number of disk-blocks used per operation remains unchanged. The number of free-space accesses increases. This has a potential of significantly impacting performance.

Two observations make this unlikely:

- —Once sharing is broken for a page and it belong to a single tree, there are no additional ref-count costs associated with it.
- —The vast majority of b-tree pages are leaves. Leaves have no children and therefore do not incur additional overhead.

The test framework used in this work includes a free-space map that resides in memory. This does not allow a serious attempt to investigate the costs of a large free-space map. Furthermore, even a relatively large b-tree that takes up a gigabyte of disk-space can be represented by a 1MB free-space map that can be held in memory. Therefore, investigating this issue remains for future work.

Concurrency remains unaffected by ref-counts. Sharing on any node that requires modification is quickly broken and each clone gets its own version. There is no contention on the free-space counters because each thread briefly touches a counter and then releases it.

## 5.6 Comparison to WAFL free-space

It is interesting to compare lazy free-space counters with the WAFL free-space implementation. This is a somewhat unfair comparison because the WAFL [D. Hitz et al. 1994] free space algorithm is from 1994. Undoubtedly, many improvements have been made to it since. Unfortunately, none of this work has been published.

We examine four use cases: cloning a volume, deleting a volume, normal updates (no clone operations), and cloning a single file. We also compare the space taken up by the free-space map.

When a volume is cloned WAFL makes a pass on the entire free-space and sets bits. The ref-count algorithm increases the ref-counts only for children of the root.

When a volume p is deleted WAFL makes a pass on the entire free-space and sets the volume bit to zero. The ref-count algorithm traverses only the nodes that belong only to p and decrements ref-counters.

During normal runtime WAFL incurs no additional costs due to free-space maps. The ref-count algorithm incurs additional costs when updates occur.

WAFL uses 32bytes per block to represent 256 clones. The ref-count algorithm needs only 1 byte per block to represent the same number of clones.

In order to clone a single file WAFL has to clone an entire volume. With reference counters an individual file can be cloned by cloning its root.

## 5.7 A ref-count based file-system

To allow a more in-depth view of how b-trees and ref-counts can be applied to filesystem technology we examine a hypothetical file-system which we shall call  $\beta_{FS}$ .  $\beta_{FS}$  is a WAFL system that has been modified to use b-trees instead of traditional indirect-blocks and ref-counts instead of its free space bitmaps. Figure 14 shows the basic structure of the  $\beta$  file-system. The root i-node (i-node zero) points to a meta-file that holds the i-nodes of the volume; each i-node points to the root of a b-tree holding file-data. An additional meta-file (i-node one) holds the free-space counters.

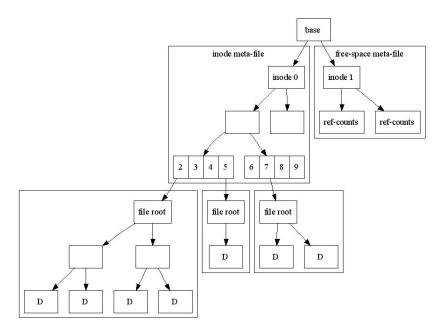


Fig. 14. The basic structure of a  $\beta$  file-system. A meta-file holds the i-nodes. An additional meta-file holds the free-space ref-counts. Each i-node points to file-data, if it exists. I-nodes 2, 5, and 7 have data. The leaf nodes of files contain data and are marked with a D, all other nodes contain internal file-system meta-data.

In order to clone a volume the b-tree clone operation is performed on its root i-node, see Figure 15. In order to clone a file the b-tree clone operation is performed on the b-tree of the file and a new i-node is added, see Figure 16.

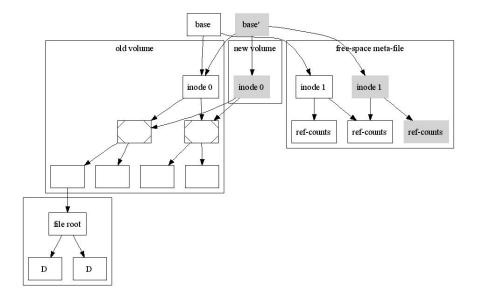


Fig. 15. Cloning a volume. A new i-node meta-file is created by cloning the original meta-file. The ref-counts for the children are incremented and changes are made to the free-space. Nodes whose ref-count has been changed are marked with diagonals. Changes ripple up to the top of the file-system.

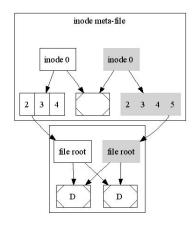


Fig. 16. Cloning a file. I-node 2 points to the original file. The clone operation includes creating a new i-node with the new file name (i-node 5) and cloning the b-tree holding the data.

ACM Transactions on Computational Logic, Vol. V, No. N, August 2007.

The free-space is stored in a meta-file common to all volumes. The data of the meta-file are arrays of reference counters, a counter per each disk-block. In order to modify a ref-count the path to it is shadowed. Figure 17 shows an example of a free-space map for blocks 0 through 11, the counter for block 10 is modified.

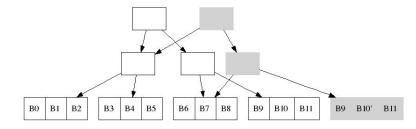


Fig. 17. Updating the ref-count for block 10. The indirect-blocks and the data-block containing B10 are shadowed. The value of B10 is modified to B10'.

#### 5.8 Maintaining consistency for the free-space map

The free-space map is a critical data-structure; its reference counters are accessed frequently when shadowing pages. It is important to ensure that:

- —Accessing and updating ref-counts can be done by multiple threads with good concurrency
- —While updating ref-counts file-system consistency remains intact

In order to modify a ref-count the file-system needs to shadow the path to the block containing it. Locks on free-space pages are held only briefly, for the duration of the in-memory modification. They are not held during IO. This ensures low contention over the ref-counts.

The free-space map is updated using shadowing. This means that using checkpoints and logical logging ensures its consistency. For example, assume that the previous checkpoint is P and that various changes have been made to the file-system free-space and data-structures since P. A crash occurs and recovery is initiated. The recovery sequence consists of going back to P and replaying all log-records.

## 5.9 Late allocation and fragmentation

Shadowing file-systems typically employ *late allocation* in order to improve freespace performance. The idea is to delay allocation until the last possible moment which is when dirty blocks can no longer be cached in memory but must be flushed to disk. In practice allocation can be delayed until a checkpoint occurs. Late binding allows allocating multiple dirty-blocks on a long disk extent and writing them out to disk in one IO; also called *write-batching*. Write-batching can significantly improve the time it takes to perform a checkpoint. However, batching requires the existence of contiguous extents of free-space. In other words, the free-space must remain unfragmented.

As the file-system ages it naturally starts to fragment. Clones complicate defragmentation because there may be multiple pointers to a block; when the block is moved the pointers have to be updated with the new address. How do we locate the pointers? they can be on any block on disk. A possible solution is to employ virtual addresses for pages and then move pages around when needed. This technique is used by CVFS [C. Soules et al. 2003].

# 6. THE RUN-TIME SYSTEM

A minimal run-time system was created for the b-tree. The rational is to focus on the tree algorithms themselves rather than any fancy footwork that can be performed by a shadowing file-system.

The b-tree is split into 4KB pages that are paged to/from disk. A page-cache is situated between the b-tree and the disk; it can cache clean and dirty pages. A simple clock scheme is implemented, no attempt is made to coalesce pages written to disk into large writes, no pre-fetching is performed. In order to shadow a page P, the page is first read from disk and put into the cache. As long as P stays in cache it can be modified in memory. Once there is memory pressure, P is written to disk. If P belongs to more than one clone, it has to be written to an alternate

ACM Transactions on Computational Logic, Vol. V, No. N, August 2007.

18

location; otherwise, it can be written in place. This way, the cache absorbs much of the overhead of shadowing, especially for heavily modified pages.

The free-space was implemented with a simple in-memory map split into areas that can be separately locked. There is a ref-count per block. Investigating a free-space map that is paged to disk remains for future work.

It is assumed that the first step in processing a file-system operation is to write a logical log record describing the operation to NVRAM. This means that b-tree operations are recoverable through log replay. We did not have access to an NVRAM card and so we did not emulate that part of the system. Writing to NVRAM is assumed to be relatively fast and inexpensive, on the order of 10 micro-seconds. Therefore, we believe that the addition of a log would not significantly impact our performance results.

The only use of NVRAM in the system is for logging. It is not required for any other reason. Note that if NVRAM is not used the resulting system moves from one checkpoint to another; if an error occurs between checkpoints all changes in between are lost.

The implementation platform was a Linux 2.6 operating system with a standard pthread threading package. Our code was implemented in user-space, it did not contain any in-kernel parts. The processors used were Intel Xeons.

# 7. PERFORMANCE

B-trees are a fundamental part of the file-system. They appear in directories and files. They must perform well under a wide range of workloads. We attempted to choose a representative set of workloads and parameters in our empirical evaluation.

In [V. Srinivasan and M. Carey 1993] there was a prediction that top-down algorithms will not work well. This is because every tree modification has to exclusively lock the root and one of its children. This creates a serialization point. We found that not to be a problem in practice. What happens is that the root and all of its children are almost always cached in memory, therefore, the time it takes to pass the root and its immediate children is very small. Operations spend most of the time waiting for IO on the leaves.

In the experiments reported in this section the entries are of size 16bytes: 8bytes for a key and 8bytes for data. A 4KB node can contain up to 235 such entries. Choosing other key and data sizes yielded similar performance results.

The test-bed used in the experiments was a single machine connected to a DS4500 disk controller through Fiber-Channel. The machine was a dual-CPU Xeon (Pentium4) 2.4Ghz with 2GB of memory. It ran a Linux-2.6.9 operating system. The b-tree was laid out on a virtual LUN taken from a DS4500 controller. The LUN is a RAID1 in a 2+2 pattern. Read and write caching on the DS4500 controller was disabled. This makes the controller behave, pretty much, like a set of plain old disks. Reads go directly to disk, and writes are not completed until they reach the actual disk. This simplified the system under test.

The trees created in the experiments were spread across a 4GB area on disk. Table I shows the IO-performance of the disk subsystem for such an area. Three workloads were used (1) read a random page (2) write a random page (3) read and write a random page. When using a single thread a 4KB write takes 17 milliseconds.

A 4KB read takes about 4 milliseconds. Reading a random 4KB page and then
writing it back to disk also takes 17 milliseconds. When using 10 threads throughput
improves by a factor of five for reads and a factor of six for writes.

#threads	op.	time per op.(ms)	ops per second
10	read	N/A	1217
	write	N/A	640
	R+W	N/A	408
1	read	3.8	256
	write	16.8	59
	R+W	16.9	59

Table I. Basic disk-subsystem capabilities. Three workloads were used (1) read a random page (2) write a random page (3) read and write a random page. Using 10 threads increases the number of operations per second by a factor of five to six.

For the performance evaluation we used a large tree,  $T_{235}$ , with approximately 64,000 leaves. The number of keys in a node is between b and 3b.  $T_{235}$  has a maximal fanout of 235 entries and b is equal to  $\frac{235}{3} = 78$ . The depth of the tree is four. The tree is created by randomly inserting and removing keys.

 $T_{235}.$  Maximal fanout: 235 Legal #entries: 78 .. 235 Contains: 9684662 keys and 65840 nodes (65345 leaves, 495 index-nodes) Tree depth is: 4 Root degree is: 4 Node average capacity: 148

A set of experiments starts by creating a base-tree of a specific fanout and flushing it to disk. A special procedure is used. A clone q is made of the base tree. For read-only workloads 1000 random lookup-key operations are performed. For other workloads the clone is aged by performing 1000 random insert-key/remove-key operations. Then, the actual workload is applied to q. At the end the clone is deleted. This procedure ensures that the base tree, which took a very long time to create, isn't damaged and can be used for the next experiment. Each measurement is performed five times and results are averaged. The standard deviation for all the experiments reported here was 1% of the average or less.

For each experiment the number of cache-pages is fixed at initialization time to be some percentage of the total number of pages in the tree. This ratio is called the *in-memory* percentage. The in-memory ratio is the most important parameter in terms of performance.

We wanted to compare our b-tree structure to a bottom-up b-tree, or a b-link tree. However, such structures have no provision for strict-shadowing where every operation ripples to the top of the tree. Therefore, they would have to be locked in their entirety for each operation. This would not be a fair comparison. Instead, we compared our b-trees to an idealized data structure. An *ideal* data structure can

locate leaf nodes without incurring the overheads of an indexing structure. This allows devoting the entire cache to leaf nodes. To compute ideal performance we assumed that the CPU was infinitely fast.

## 7.1 Effect of the in-memory percentage on performance

The in-memory percentage has a profound effect on performance. A pure random lookup-key workload was run against  $T_{235}$  with in-memory ratios 75%, 50%, 25%, 10%, 5% and 2%. Each experiment included 20000 random lookup-key operations and throughput per second was calculated. If the in-memory percentage is x then, under ideal performance, x of the workload is absorbed by the cache and the rest of the workload reaches the disk; throughput per second would be  $1217 \times \frac{1}{1-x}$ . Table II summarizes the results.

% in-memory	1 thread	10 threads	ideal
75	570	4394	4868
50	464	2271	2434
25	321	1508	1622
10	258	1254	1352
5	254	1227	1281
2	250	1145	1241

Table II. Throughput results, measured in operations per second. A pure random lookup-key workload is applied to  $T_{235}$ .

When the tree is not entirely in-memory we get close to ideal performance. Furthermore, throughput improvement is about x5 meaning that we are making the most out of the available disk parallelism. The frequency of access to index nodes is much higher than to leaf nodes; a good cache algorithm is able to keep the top levels of the tree in memory. If all index nodes can be cached then operations like lookup/remove/insert-key access a single on-disk leaf page. Indeed, for all the cases shown in Table II all the index nodes fit in memory. That is why there is little performance difference between 2%, 5%, 10% and 25%. The performance difference between 50% and 2% is only a factor of two.

For the special case where the entire tree fits in memory we used a thread per CPU and  $10^8$  operations. The results are depicted in Table III. Using more threads did not improve performance and had sometimes reduced it.

% in-memory	1 thread	2 threads	ideal
100	14297	20198	N/A

Table III. Throughput results, measured in operations per second. A pure random lookup-key workload is applied to  $T_{235}$ , the entire tree is in memory.

In the rest of this section we chose 5% and 100% as the two representative inmemory ratios.

#### 7.2 Latency

There are four operations whose latency was measured: lookup-key, insert-key, remove-key, and append-key. In order to measure latency of operation x an experiment was performed where x was executed 20000 times, and total elapsed time was measured. The in-memory percentage was 5% The latency per operation was computed as the average. Operations were performed with randomly chosen keys.

Table IV shows the latency of the b-tree operations on the tree  $T_{235}$ . The cost of a lookup is close to the cost of a single disk read. An insert-key requires reading a leaf from disk and modifying it. The dirty-page is later flushed to disk. The average cost is therefore a disk-read and a disk-write, or, about 17ms. The performance of remove-key is about the same as an insert-key; the algorithms are very similar. Append always costs 6us because the pages it operates on are always cached.

Lookup	Insert	Remove-key	Append
3.415	16.8	16.6	0.006

Table IV. Latency for single-key operations in milliseconds. The in-memory percentage was 5%.

#### 7.3 Throughput

Throughput was measured using four workloads taken from [V. Srinivasan and M. Carey 1993], Search-100, Search-80, Update, and Insert. Each workload is a combination of single-key operations. Search-100 is the most read-intensive, it performs 100% lookup. Search-80 mixes some updates with the lookup workload; it performs 80% lookups, 10% remove-key, and 10% add-key. Modify is an update mostly workload; it performs 20% lookup, 40% remove-key, and 40% add-key. Insert is an update-only workload; it performs 100% insert-key. Table V summarizes the workloads.

	lookup	insert	remove
Search-100	100%	0%	0%
Search-80	80%	10%	10%
Modify	20%	40%	40%
Insert	0%	100%	0%

Table V. The four different workloads.

Each operation was performed 20000 times and throughput per second was calculated. Five such experiments were performed and averaged. The throughput test compared running a workload using one thread compared with the same workload but executed concurrently with ten threads. CPU utilization throughout all the tests was about 1%; the tests were all IO bound.

Table VI shows ideal performance and the results for a single thread and for ten threads. The in-memory ratio was 5% and the tree was  $T_{235}$ . The throughput gain in all cases is roughly x5 to x6.

In the *Search-100* workload each lookup-key translates into a disk-read for the leaf node. This means that ideal throughput is  $1217 \times \frac{1}{0.95} = 1281$  requests per second. Actual performance is within 3% of ideal.

In the *Insert* workload each insert-key request is translated, roughly, into a single disk-read and a single disk-write of a leaf. This means that ideal throughput is  $408 \times \frac{1}{0.95} = 429$ . Actual performance is within 7% of ideal.

The *Modify* and *Search-80* workloads are somewhere in the middle between *Insert* and *Search-100*.

Tree	#threads	Src-100	Src-80	Modify	Insert
$T_{235}$	10	1227	748	455	400
	1	272	144	75	62
Ideal		1281			429

Table VI. Throughput results, measured in operations per second.

## 7.4 Performance impact of checkpoints

During a checkpoint all dirty pages must first be written to disk before they are reused. It is not possible to continue modifying a dirty-page that is memoryresident, it must be evicted to disk first in order to create a consistent checkpoint.

In terms of performance of an ongoing workload, the worst-case occurs when all memory-resident pages are dirty at the beginning of a checkpoint. The best case occurs when all memory-resident pages are clean. Then, the checkpoint occurs immediately, at essentially no cost.

In order to assess performance the throughput tests were run against  $T_{235}$ . After 20% of the workload was complete, that is, after 4000 operations, a checkpoint was initiated. Table VII shows performance for tree  $T_{235}$  with 10 threads. The first row shows results when running a checkpoint. The second row shows base results, for ease of reference.

For the Search-100 workload there was virtually no degradation. This is because there are no dirty-pages to destage. Other workloads suffer between 3% and 10% degradation in performance.

Tree	Src-100	Src-80	Modify	Insert
checkpoint	1217	734	430	379
base	1227	748	455	400

Table VII. Throughput results, when a checkpoint is performed during the workload. The inmemory percentage is 5%, the tree is  $T_{235}$ .

## 7.5 Performance for clones

In order to assess the performance of cloning a special test was performed. Two clones of the base tree were created, p and q. Both clones were aged by performing  $\frac{1000}{2} = 500$  operations on them. Finally,  $\frac{20000}{2} = 10000$  operations were performed against each clone.

Table VIII shows performance for tree $T_{235}$ with 10 threads when five percent of
the tree is in-memory. The first row shows results with 2 clones. The second row
shows base results, for ease of reference.

	Src-100	Src-80	Modify	Insert
2 clones	1211	709	423	367
base	1227	748	455	400

Table VIII. Throughput results with  $T_{235}$  and ten threads. The in-memory percentage is 5%. Measurements are in operations per second.

There is little performance degradation when using clones. The clock caching algorithm is quite successful in placing the index nodes for both clones into the cache. This also shows that concurrency is good even when using clones.

It is interesting to see what kind of concurrency is achieved when the two clones are entirely in memory. Table IX shows throughput results when one or two threads update the clones. We can see that scaling is not linear; we do not get a factor of two improvement in performance by using two threads. This is because the locking overhead is significant limiting performance gains from the use of multiple CPUs.

#threads	Src-100	Src-80	Modify	Insert
2	20395	18524	16907	16505
1	13910	12670	11452	11112

Table IX. Throughput results with two clones of  $T_{235}$ . Both clones fit in memory, the in-memory percentage is 100%.

We were interested in performance when many clones are used. We wanted a workload with some locality to mimic expected usage patterns of cloned files and volumes. We created 256 clones from the base tree and ran a special variation of the SRC-80 benchmark against the clones. Each thread ran a main loop in which it choose an operation (80% lookup, 10% remove-key, 10% insert-key) and chooses a random key k and performed the operation serially against keys  $[k \dots k + 99]$ . No warm-up of the clones was performed. Table X shows the performance results.

We can see that performance is comparable to in-memory performance. The cache and b-tree make good use of the locality in the workload.

Tree	#threads	Src-80'
$T_{235}$	10	22198
	1	5008

Table X. Throughput results with 256 clones of  $T_{235}$ . The in-memory percentage is 5%. The benchmark is a modified SRC-80.

## 8. FUTURE WORK

Several issues that can have a significant impact on performance have not been studied here:

- -Space allocation
- -Write-batching
- —More sophisticated caching algorithms, for example, ARC [N. Megiddo and D. S. Modha 2003]

These topics were not addressed not because they are unimportant, but rather, because each deserves much wider treatment than we could hope to achieve here.

Delayed allocation allows coalescing dirty pages and writing them to disk in long extents. Such an optimization can significantly impact our performance results. However, with the advantage of allowing long disk-writes comes the disadvantage of requiring defragmentation. Defragmentation can be not only costly but complicated in the presence of snapshots.

Caching has a major impact on b-tree performance. Under random workloads LFU is advantageous, under workloads with more locality LRU is advantageous. Furthermore, in a full fledged file-system multiple b-trees from partially shared clones are accessed at the same time. Which pages should we cache?

We believe each of these issues merits further study.

#### 9. SUMMARY

B-trees are an important data-structure used in many file-systems. B-trees are attractive because (1) they provide guarantied logarithmic lookup and update complexity (2) they have effective caching strategies.

Shadowing is a powerful technique for updating file-system data-structures. It is used by file-systems like ZFS and WAFL to guaranty operation atomicity and system recoverability. Shadowing also allows optimizations such as write-coalescing and operations like cloning.

Using b-trees together with shadowing raises concurrency challenges as well as problems due to leaf-chaining. In this paper we described a set of algorithms that overcome these obstacles. This allows building systems that enjoy the benefits of both algorithms. We have also shown how to clone a single file as well as a full volume in a file-system.

## 10. ACKNOWLEDGMENTS

The author would like to thank the OSD and file-system teams for various discussions and for participation in the implementation and testing of these algorithms.

I would like to thank Joseph Glider, Mark Hayden, Brian Henderson, Deepak Kenchammana-Hosekote, John Palmer, Kristal Polak, Gary Valentin, and Theodore Wong who helped review the paper.

Thanks is also due to Richard Golding for an initial discussion where he raised the possibility of using lazy free-space reference counting.

#### REFERENCES

- A. SWEENY, D. DOUCETTE, W. HU, C. ANDERSON, M. NISHIMOTO, AND G. PECK. 1996. Scalability in the XFS File System. In *USENIX*.
- C. MOHAN AND F. LEVINE. 1992. ARIES/IM: an efficient and high concurrency index management method using write-ahead logging. In ACM SIGMOD international conference on Management of data. 371 – 380.
- C. SOULES, G. GOODSON, J. STRUNK, AND G GANGER. 2003. Metadata Efficiency in a Comprehensive Versioning File System. In USENIX Conference on File and Storage Technologies (FAST).
- COMER, D. 1979. Ubiquitous b-tree. ACM Comput. Surv. 11, 2, 121-137.
- D. HITZ, J. LAU, AND M. MALCOLM. 1994. File System Design for an NFS File Server Appliance. In USENIX.
- D. LOMET. 2001. The Evolution of Effective B-tree: Page Organization and Techniques: A Personal Account. In SIGMOD Record.
- D. LOMET AND B. SALZBERG. 1992. Access method Concurrency with Recovery. In ACM SIGMOD international conference on Management of data. 351 360.
- G. GRAEFE. 2004. Write-Optimized B-Trees. In VLDB. 672–683.
- H. REISER. ReiserFS. http://www.namesys.com/.
- J. GRAY AND A. REUTER. 1993. Transaction Processing: Concepts and Techniques. Mogran Kaufmann.
- J. MENON, D. PEASE, R. REES, L. DUYANOVICH, AND B. HILLSBERG. 2003. IBM Storage Tank a Heterogeneous Scalable SAN File-System. *IBM Systems Journal* 42(2), 250–267.
- J. ROSENBERG, F. HENSKENS, A. BROWN, R. MORRISON, AND D. MUNRO. 1990. Stability in a Persistent Store Based on a Large Virtual Memory. *Security and Persistence*, 229–245.
- L. GUIBAS AND R. SEDGEWICK. 1978. A Dichromatic Framework for Balanced Trees. In Nineteenth Annual Symposium on Foundations of Computer Science.
- M. MCKUSICK, W. JOY, S. LEFFLER, AND R. FABRY. 1984. A Fast File System for Unix. ACM Transactions on Computer Systems.
- N. MEGIDDO AND D. S. MODHA. 2003. ARC: A Self-Tuning, Low Overhead Replacement Cache. In USENIX File and Storage Technologies (FAST).
- O. RODEH. 2006. B-trees, shadowing, and range-operations. Tech. Rep. H-248. November.
- P. LEHMAN AND S. YAO. 1981. Efficient Locking for Concurrent Operations on B-Trees. ACM Transactions on Database Systems 6(4), 650–670.
- R. BAYER AND E. MCCREIGHT. 1972. Organization and Maintenance of Large Ordered Indices. Acta Informatica, 173–189.
- R. BAYER AND M. SCHKOLNICK. 1977. Concurrency of operations on b-trees. Acta Informatica 9, 1–21.
- S. BEST. 2002. Journaling File Systems. Linux Magazine.
- V. HENSON, M. AHRENS, AND J. BONWICK. 2003. Automatic Performance Tuning in the Zettabyte File System. In File and Storage Technologies (FAST), work in progress report.
- V. LANIN AND D. SHASHA. 1986. A symmetric concurrent B-tree algorithm. In *Fall Joint Computer Conference*.
- V. SRINIVASAN AND M. CAREY. 1993. Performance of b+ tree concurrency control algorithms. VLDB Journal, The International Journal on Very Large Data Bases 2 (4), 361 – 406.
- Y. MOND AND Y. RAZ. 1985. Concurrency Control in B+-trees Databases Using Preparatory Operations. In *Eleventh International Conference on Very Large Data Bases*.